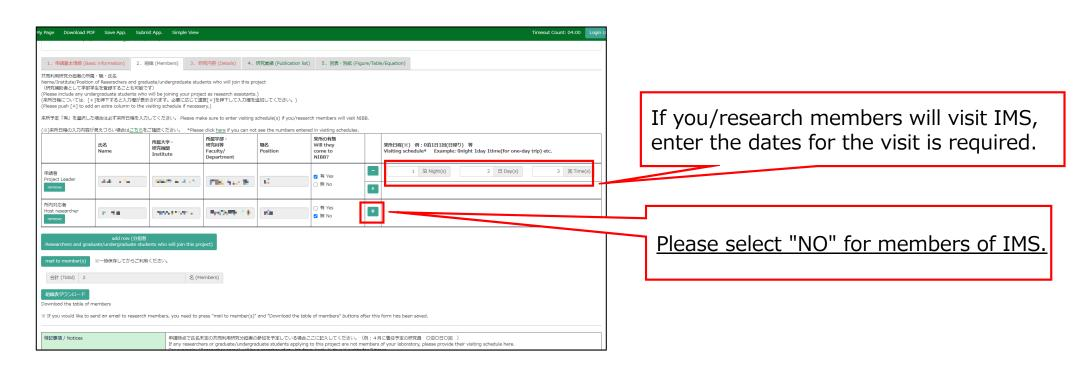
How to enter your visit schedule

BEFORE YOU READ THIS GUIDELINE...

NOTE:

- Please make sure to enter planned visiting period(s) if you/research members will visit IMS.
- Please select "NO" for members of IMS.
- If you are unable to see the numbers after entering the dates of your visit, please refer to page 8 onwards of the manual.



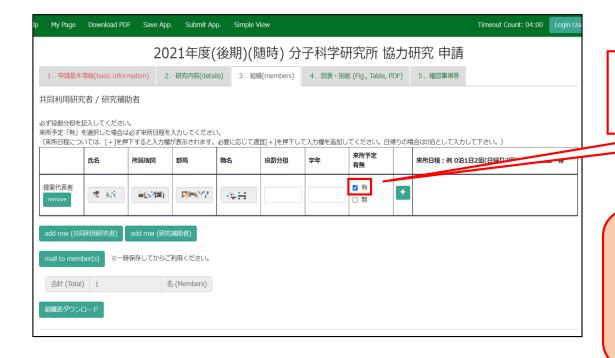
How to enter your visit schedule



Open the "2. 組織・来所計画 / Members" tab of your application form and select "YES" or "NO" in the "来所の有無 (Will they come to IMS?)" column.

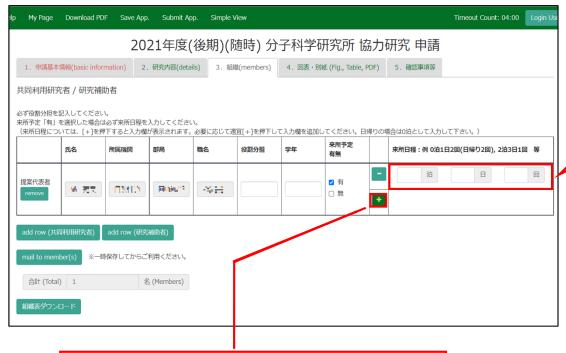


"来所の有無 (Will they come to IMS?)" is a required field. Please select "YES(有)" or "NO(無)".



If "YES(有)" click 🛨 button.

Please be sure to enter the dates even if you are not sure of your visit plans. The schedule at the time of application is fine.



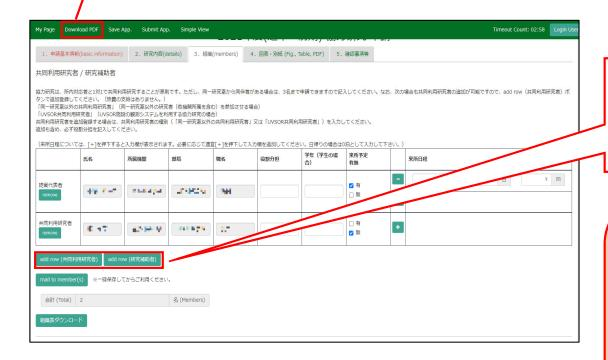
Click to add a field for entering the schedule of your visit.

Please enter the dates of your visit in the field as [● Nights ▲ Days ■ Times]. If you have more than one visit, click on to add more lines.

e.g.

Visiting Schedules	Input Example
One visit for a day trip	0 Nights 1 Days 1 Times
Two visits for three days and two nights	2 Nights 3 Days 2 Times
Two one-day visits.Two visits for one night and two days.	2 Nights 3 Days 2 Times 2 Nights 3 Days 2 Times* (*You can add a column)

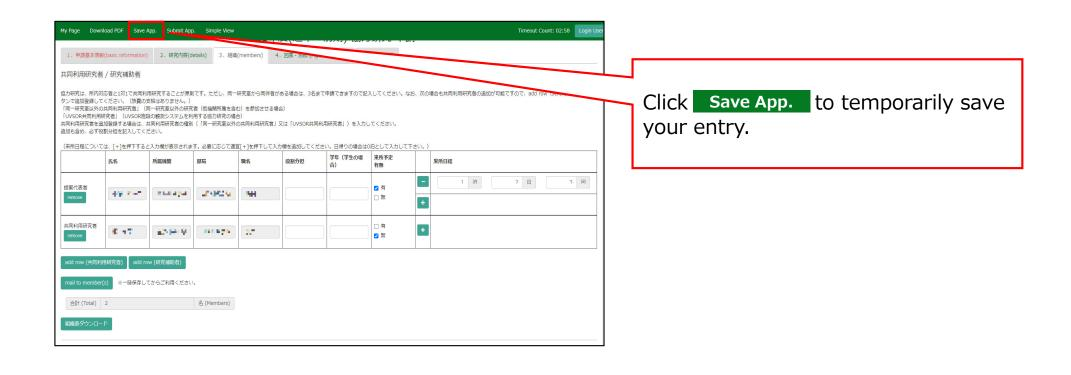
Click on **Download PDF** to download the PDF application form.



To add a Joint researcher or Undergraduate student, click on add row below the table.



If you are unable to enter the numbers, your browser's display zoom factor may be too high. You can lower the display magnification or download the application form in PDF format in order to see the correct display. For more details, please refer to page 8 onwards of the manual.

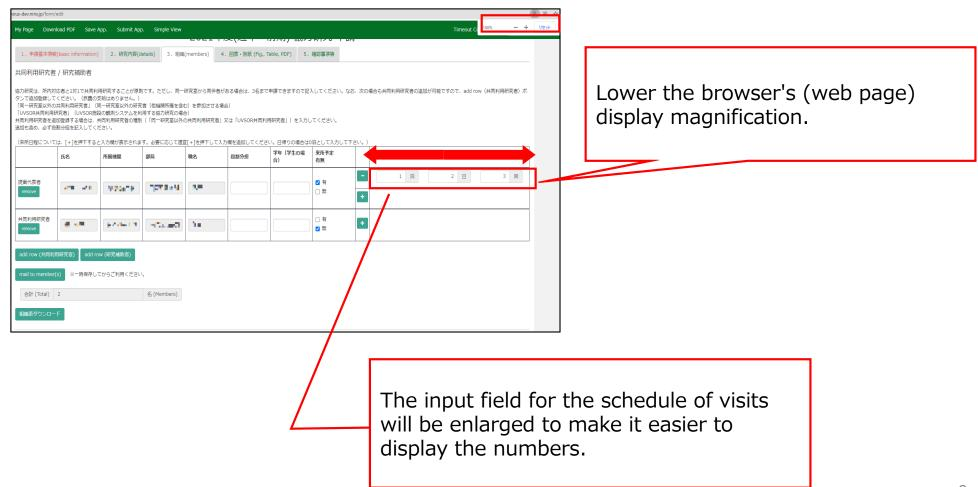


If you are not able to see the dates you entered.



If you enter a number in the "Nights", "Days", or "Times" field and it does not appear, please try the two methods on the next page.

Method 1: Lower the browser's (web page) display magnification



Method 2: Download the application form in PDF format and check the contents.



After saving your application, click on Download PDF in the upper left green bar of the application screen to download a PDF of the application form.

Method 2: Download the application form in PDF format and check the contents.



You can view the schedule of visits on the PDF to confirm your input.

This is the end of "If you are not able to see the dates you entered".

Inquiry



If you have any questions about NOUS, please do not hesitate to contact to us.



Address

Joint Research Section, International Relations and Research Cooperation Division, Okazaki Administration Center, National Institutes of National Sciences(NINS) 38 Nishigonaka Myodaiji, Okazaki, Aichi, 444-8585



TEL 0564-55-7133



MAIL r7133@orion.ac.jp